## **ALICE IN MONROE COUNTY**

2018 Point-in-Time Data

Population: 45,502 • Number of Households: 17,772

Median Household Income: \$58,178 (state average: \$60,773)

Unemployment Rate: 3.6% (state average: 3.2%)

**ALICE Households:** 20% (state average: 23%) • **Households in Poverty:** 11% (state average: 11%)

Sources: ALICE Threshold, 2018; American Community Survey, 2018

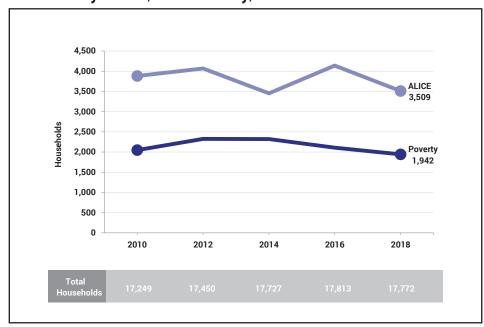
# How has the number of ALICE households changed over time?

ALICE is an acronym for Asset
Limited, Income Constrained,
Employed — households that earn
more than the Federal Poverty Level,
but less than the basic cost of living
for the county (the ALICE Threshold).
While conditions improved for some
households from 2010 to 2018, many
continued to struggle, especially as
wages failed to keep pace with the
cost of household essentials (housing,
child care, food, transportation, health
care, and a basic smartphone plan).

# What types of households are struggling?

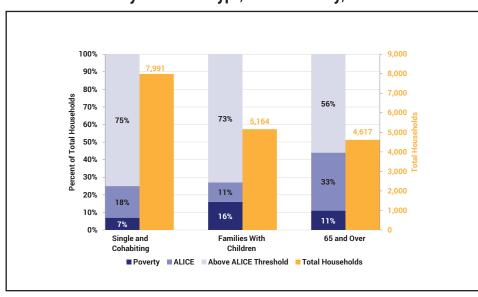
In the past few decades, there have been major shifts in household composition. The share of American adults who have never been married is at a historic high, as is the number of senior households. There is also a growing number of people who live alone or with roommates, and an increasing share of grown children who live with their parents. Yet all types of households continue to struggle: ALICE and poverty-level households exist across all of these living arrangements.

#### Households by Income, Monroe County, 2010 to 2018



Sources: ALICE Threshold, 2010-2018; American Community Survey, 2010-2018

#### Household Income by Household Type, Monroe County, 2018



Sources: ALICE Threshold, 2018; American Community Survey, 2018

ALICE REPORT, 2020 WISCONSIN, MONROE

### Why do so many households struggle?

#### The cost of household basics outpaces wages...

The Household Survival Budget reflects the bare minimum cost to live and work in the modern economy and includes housing, child care, food, transportation, health care, technology (a smartphone plan), and taxes. It does not include savings for emergencies or future goals like college or retirement. In 2018, household costs were well above the Federal Poverty Level of \$12,140 for a single adult and \$25,100 for a family of four.

Household Survival Budget, Monroe County, 2018			
	SINGLE ADULT	2 ADULTS, 1 INFANT, 1 Preschooler	
Monthly Costs			
Housing	\$510	\$799	
Child Care	\$-	\$1,148	
Food	\$237	\$718	
Transportation	\$326	\$795	
Health Care	\$214	\$699	
Technology	55	\$75	
Miscellaneous	\$158	\$492	
Taxes	\$239	\$686	
Monthly Total	\$1,739	\$5,412	
ANNUAL TOTAL	\$20,868	\$64,944	
Hourly Wage*	\$10.43	\$32.47	

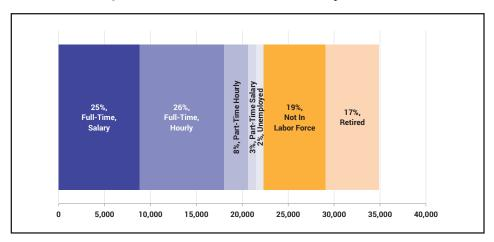
<sup>\*</sup> Wage working full-time required to support this budget

For ALICE Survival Budget Sources, see the 2020 Methodology Overview available at <u>UnitedForALICE.org/Methodology</u>

#### ..and the labor landscape is challenging for ALICE workers

A breakdown of the labor force shows a small portion of adults (16 years and older) who were unemployed and a large number who were working in 2018. However, a significant portion of full- and part-time workers were paid by the hour; these workers were more likely to have fluctuations in income and less likely to receive benefits. There was also a high number of workers outside of the labor force (people who are not employed and not looking for work), which helped keep wages low: When more workers are available, employers have less incentive to raise wages to attract employees.

#### Labor Status, Population 16 and Over, Monroe County, 2018



Note: Data for full- and part-time jobs is only available at the national level; these national rates (51% of full-time workers and 75% of part-time workers paid hourly) have been applied to the total county workforce to calculate the breakdown shown in this figure. Full-time represents a minimum of 35 hours per week at one or more jobs for 48 weeks per year. Sources: American Community Survey, 2018; Federal Reserve Bank of St. Louis, 2018

Monroe County, 2018			
Town	Total HH	% ALICE & Poverty	
Adrian	294	19%	
Angelo	523	24%	
Byron	500	44%	
Cashton Village	420	32%	
Clifton	190	31%	
Glendale	257	26%	
Grant	214	24%	
Greenfield	275	14%	
Jefferson	238	24%	
Kendall Village	218	48%	
La Grange	711	20%	
Lafayette	125	36%	
Leon	404	17%	
Lincoln	380	15%	
Little Falls	577	21%	
Norwalk Village	232	42%	
Oakdale	297	19%	
Oakdale Village	113	24%	
Portland	311	26%	
Ridgeville	170	25%	
Sheldon	221	34%	
Sparta	1,128	20%	
Sparta City	4,234	39%	
Tomah	610	23%	
Tomah City	3,819	36%	
Warrens Village	205	39%	
Wellington	214	29%	
Wells	211	21%	
Wilton	287	27%	
Wilton Village	191	42%	

Note: Municipal-level data on this page is for County Subdivisions. Municipal-level data relies on 5-year averages and is not available for the smallest towns. As a result, totals will not match county-level numbers

ALICE REPORT, 2020 WISCONSIN, MONROE